#### **TRACKING CHANGES AT THE SURFACE:**

## Q-Sense Modules & Sensors



### Q-Sense Flow module, QFM 401

This standard Q-Sense Flow module is included with the E1 (one module) and E4 (four modules) instruments. Q-Sense Flow modules are made of aluminum and titanium and the o-rings and sealing are made of viton. More chemically resistant materials are available upon request. Liguid samples only contact titanium and viton during experimentation. Additionally, the flow modules can be completely disassembled, allowing thorough cleaning of the module components e.g. in ultrasonic bath. Additional flow modules can be purchased to reduce the risk of contamination in a multi-user environment and thus to improve reproducibility and reliability.



SPECIFICATIONS: QFM 401		
Sensors Compatible with all Q-Sense 14 mm sensors		
Internal volume	Total ~140 µl	
	Flow channel ~100 $\mu l,$ above sensor crystal ~40 $\mu l$	
Type of measurements	Flow or stagnant liquid measurements	
Materials exposed to liquid	Viton (O-ring and sealing), titanium	
Cleaning	All parts may be disassembled for separate cleaning	
Dimensions	Height: 37 mm; Width: 35 mm; Depth: 63 mm	



#### Q-Sense PTFE Flow module, QTM 401

The PTFE Flow module is suitable for flow or stagnant measurements where the reagents or molecules are sensitive to interactions with Titanium. The PTFE Flow module is similar to the Q-Sense Flow module QFM 401 but the Titanium flow part is here exchanged for PTFE (Teflon-like).

SPECIFICATIONS: QTM 401	
Sensors	Compatible with all Q-Sense 14 mm sensors
Internal volume	100 µl (above the sensor)
Type of measurements	Flow or stagnant liquid measurements*
Materials exposed to liquid	Viton (O-ring), PTFE
Cleaning	All parts may be disassembled for separate cleaning
Dimensions	Height: 37 mm; Width: 35 mm; Depth: 63 mm

\* Note that the flow part design in QTM 401 is different as compared to QFM 401



#### Q-Sense Open module, QOM 401

The Open module is an optional module compatible with all Q-Sense systems. It is designed to enable pipetting of sample directly to the sensor surface. One application example is the measurement of bulk viscosity which can be calculated directly in Q-Sense analysis software by looking at the frequency and dissipation responses while going from air to liquid. The open module comes with a lid to avoid evaporation of samples and to improve measurement stability.

SPECIFICATIONS: QOM 401	
Sensors	Compatible with all Q-Sense 14 mm sensors
Sample volume	Application dependent due to wetting of the surface, typical range is 10-300 $\mu l$
Type of measurements	Stagnant liquid measurements
Materials exposed to liquid	Viton (o-ring), PTFE
Cleaning	All parts may be disassembled for separate cleaning
Dimensions	Height: 34 mm; Width: 35 mm; Depth: 63 mm

Please note: The open module does not have temperature stabilization of the sample before it reaches the sensor. This means that f and D will need time (how long depends on the temperature difference between the chamber and the sample) to stabilize after injection of sample.

### Q-Sense Humidity module, QHM 401

The humidity module is compatible with all Q-Sense systems. The sensor surface is separated from the liquid flow by a GORE-membrane\* thereby creating an air filled compartment over the sensor. Flowing saturated salt solution over the membrane will generate a specific and controlled, relative humidity in the volume above the sensor surface. The humidity above the sensor equilibrates quickly, providing the possibility of real time measurements.



The technical design enables measurements of vapor uptake and release from thin films coated on the sensor. Measurements are conducted in two steps; first your film of interest is applied to the sensor by spin coating, for example. In the next step, the coated sensor is placed in the chamber and vapor uptake or release is measured. A typical application is to measure the swelling of polymer or cellulose films.

\* GORE is a trademark of W.L. Gore & Associates

SPECIFICATIONS: QHM 401	
Sensors	Compatible with all Q-Sense 14 mm sensors
Internal volume	100 $\mu l$ between the sensor and the membrane, 120 $\mu l$ from inlet to outlet (above membrane)
Type of measurements	Vapor sorption / desorption
Materials exposed to liquid	Viton (O-ring), titanium, membrane
Cleaning	All parts may be disassembled for separate cleaning
Dimensions	Height: 35 mm; Width: 35 mm; Depth: 63 mm

# Q-Sense combination enabling modules

There is often a great scientific value in using different measurement techniques. The quality of data as well as time efficency is often improved by simulataneous and complementary measurements. Therefore Q-Sense offers a selection of modules that enable such combinational setups.



#### Q-Sense Electrochemistry module, QEM 401

Q-Sense Electrochemistry module, QEM 401, allows for simultaneous QCM-D electrochemistry or QCM-D/EIS measurements. The design enables flow measurements, and withstands the harsh conditions necessary for some electrochemistry applications.

The module is compatible with all Q-Sense systems. The QCM-D sensor doubles as a working electrode for electrochemistry measurements. A platinum counter-electrode also acts as top wall of the module. A reference electrode is included in the outlet flow channel.

In addition to the electrodes, viton (o-rings) and PTFE (flow channels inside the module) are exposed to liquid. The QEM 401 is delivered complete with all necessary accessories including cables, and fittings. The QEM 401 is compatible with most potentiostats. Please contact your local sales representative for more information about compatibility and electrochemical application possibilities.

SPECIFICATIONS: QEM 401	
Sensors Compatible with all Q-Sense 14 mm sensors	
Internal volume	~100 µl (above the sensor)
Type of measurements	For flow or stagnant liquid measurements
Materials exposed to liquid	PTFE, viton® (O-ring), electrodes
Cleaning	All parts may be disassembled for separate cleaning
Dimensions	Height: 46 mm; Width: 35 mm; Depth: 63 mm

INCLUDED ELECTRODES	
Working electrode	The sensor itself
Counter electrode	Platinum plate
Reference electrode	WPI, Dri-REF™, Ag/AgCl, customized length



#### Q-Sense Window module, QWM 401

The Q-Sense Window Module is an optional flow cell compatible with all Q-Sense systems. The Window Module allows optical access to the sensor surface enabling experiments with UV-induced reactions and combination with fluorescence detectors. When combined with the compactly designed E1-chamber, which fits most microscope stages, microscopic analysis of the sensor surface is enabled.

SPECIFICATIONS: QWM 401		
Sensors	Compatible with all Q-Sense 14 mm sensors	
Internal volume	100 µl (above the sensor)	
Type of measurements	Flow or stagnant liquid measurements	
Materials exposed to liquid	Viton (o-ring), titanium	
Working distance	3.3 mm	
Bench to objective distance	35 mm	
Glass	Sapphire	
Cleaning	All parts may be disassembled for separate cleaning	
Dimensions	Height: 32 mm; Width: 35 mm; Depth: 63 mm	

#### Q-Sense Ellipsometry module, QELM 401

The Q-Sense Ellipsometry module, QELM 401, enables simultaneous QCM-D and ellipsometric measurements on the same substrate.

Please note the following:

Dimensions: The module, together with the E1 chamber, has fixed dimensions and thus requires a specific amount of space on the ellipsometer stage. All dimensions are available in a separate PDF.



Design: QELM 401 has a fixed angle of incidence; 65 degrees. The hole for the laser beam from the ellipsometer to the sensor is 2.5 mm in diameter. Please note that the QELM 401 requires a pump with 3 or more channels due to the optimised flow profile design.

Optical characterization of sensors: Sensors supplied by Q-Sense do not necessarily have the same optical response from sensor to sensor. Therefore, it is recommendable to individually measure the optical properties of each sensor. An example of characterization of QSX 301 (Gold) and QSX 335 (SiO2 with thicker opaque titanium layer) is available in a separate technical note.

SPECIFICATIONS: QELM 401	
Sensors	QSX 301 (gold) and QSX 335 (SiO2 with thick titanium adhesion layer). Others QSX sensors can be used but may be difficult to optically characterize.
Internal volume	100 µl (above the sensor)
Type of measurements	Flow or stagnant liquid measurements
Pump requirement	3 or more channel pump, e.g. Ismatec IPC N4
Materials exposed to liquid	Viton® (O-rings), PTFE and titanium
Cleaning	All parts may be disassembled for separate cleaning
Angle of incidence	65 degrees
Glass	Diameter 5 mm; thickness 2 mm
Dimensions	Height: 44 mm; Width: 53 mm; Depth: 63 mm
Dimensions in E1 chamber	See separate PDF or contact uss

#### Q-SENSE COMBINATION ENABLING MODULES

### Q-Sense High Temperature Chamber, QHTC 101


QHTC 101, allows for measurements to be performed at an extended temperature interval. This stand alone chamber is compatible with all Q-Sense systems and includes a Flow Module, QFM 401. It allows for measurements both under flow and stagnant conditions. In room temperature (RT), the working temperature of the chamber is RT +60 °C (i.e. at a RT of 20 °C it is possible to reach 80 °C). By placing the chamber on an external cooling device or on a laboratory hot plate, working temperatures between 4 and 150 °C are possible.



SPECIFICATIONS: QHTC 101	
Temperature range	Ambient + 60 °C, i.e. 80 °C in normal RT
Temperature range with cooling device/ laboratory hot plate	4 - 150 °C
Materials exposed to liquid	Viton (o-ring and gasket), titanium
Dimensions	Height: 80 mm; Width: 90 mm; Depth: 110 mm; Weight: 2 kg
Includes	QFM 401 (see separate product sheet)

Complementary Products: Q-Sense offers a laboratory hot plate from Stuart Scientific, model SD300, ESA 011, which is compatible with the QHTC 101. Additionally, Q-Sense offers a sample heater from Grant, ESA 003.

Please Note: At high temperature measurements in general the frequency (and to some extent the Dissipation) varies more with temperature than at RT. Additionally, heating of the sample inside the chamber increases the risk of gas development which may influence the reproducibility of the results. Hence, pre-heating of samples as well as degassing, if applicable, is desired.



#### Q-Sense ALD Holder, QVH 401

The Q-Sense ALD (Atomic Layer deposition) Holder is designed to enable QCM-D measurements at pressures different from the ambient in gas phase. The Holder is open on both sides of the sensor to prevent uneven pressure changes over the two sensor faces, hence enabling measurements in both low and high ambient pressures. Cables are provided to connect the ALD Holder to the measurement chamber. Via two separate cables, the measurement signal is transferred through the chamber wall to the QCM-D electronics unit.

SPECIFICATIONS: QVH 401	
Sensors Compatible with all Q-Sense 14 mm sensors	
Type of measurements	Gas measurements in eg vacuum and high pressure chambers
Materials exposed to gas	Stainless steel, macor, aluminum, kapton
Maximum temperature	250 °C
Dimensions	Height: 5 mm; Width: 24 mm; Depth: 32 mm
Other	Customer installation / adaption required

## Quality Sensors

Q-Sense takes pride in the extensive range of high quality sensors developed and produced in our world class in-house facilities. All sensors are quality tested to ensure reliability. Q-Sense Sensors are quality guaranteed for QCM-D studies and referred to in many publications.



Q-SENSE QUALITY SENSORS 📀 🔵 🔴

# Our standard selection of sensors



In principle, sensors can be coated with any material that can be applied as a thin homogeneous film. We strive to meet customer specific needs both by offering a wide standard selection and by developing custom-made sensors. You can easily request a quote for sensors at:

www.q-sense.com/order-sensors

Q-SENSE SENSORS		
Basic elements	Aluminum, Cobolt, Chromium, Copper, Gold, Iridium, Magnesium, Molybdenum, Nickel, Palladium, Platina, Silica, Silver, Tantalum, Titanium, Tungsten, Zirconium	
Oxides	Silicon dioxide, rough Silicon dioxide, Aluminium oxide, Iron oxides, Zirconium oxide, Zinc oxide, Silver oxide, Magnesium oxide, Titanium dioxide, Indium-tin oxide	
Nitrides	Tantalum nitride, Silicon nitride, Titanium nitride	
Carbides	Iron carbide, Silicon oxycarbide, Silicon carbide,	
Sulfides	Copper sulfide, Iron sulfide, Nickel sulfide, Zinc sulfide	
Polymers	Polystyrene, Amorphous Flouropolymer 1600 (Teflon® like), Nylon, Polyethyleneterephtalate, Polyurethane, Polymethylmetacrylate, Polyvinylidenediflouride, Polyiminoethylene	
Functionalized	Biotin, His-tag Capturing	
Glasses	Borosilicate, Soda-lime, Lead	
Steels & Alloys	SS2343, L605 Steel, SS2348, Cobalt-chromium-tungsten-nickel-manganese alloy, Nickel-chromium alloy	
Other	Hydroxyapatite, Au with Ti-adhesion, Cellulose, Aluminum silicate, Barium titanate, Calcium phosphate, Aluminum silicate, rough Gold, Calcium carbonate	

Please note: We regularly add new coatings so to get the latest news on sensor development, contact your representative.

SENSOR SPECIFICATIONS			
Frequency	4.95 MHz +/- 50 kHz	Size	Diameter: 14 mm, Thickness: 0.3 mm
Cut	AT	Finish	Optically polished, surface roughness of
Electrode layer	40 nm - 1 µm		electrode less than 3 nm (RMS)

#### Q-Sense Biotin Functionalized Sensor

Label-free measurement of biomolecular interactions can be conveniently performed by immobilizing one of the interacting species onto the surface of a sensor. The Q-Sense Biotin Functionalized Sensor, QSX 339, enables immobilization via the commonly used high affinity interaction between Biotin and Streptavidin.

#### Q-Sense His-tag Capturing Sensor

The Q-Sense His-tag Capturing Sensor, QSX 340, enables immobilization of His-tagged recombinant proteins. The His-residues display a highaffinity for the Cu<sup>2+</sup> ions on the sensor surface.

- His-tagged molecule of interest
- Maximum access to protein interaction site by controlled steric orientation
- Surface regeneration possible
- Usage include antibody optimization, protein-protein interactions and probing of conformational changes

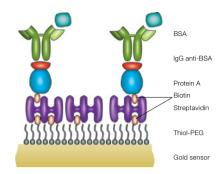
#### Q-Sense Cellulose Coated Sensor

Q-Sense Sensor QSX 334 is a representative model surface of native cellulosic fibers, thanks to the native type of cellulose used during coating.

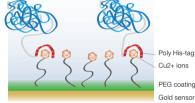
CELLULOSE SPECIFICATIONS	
Cellulose type	Microfibrillated cellulose 1, 2
Crystallinity	Crystalline cellulose I and amorphous regions
Fibril diameter	5-6 nm
Fibril aggregates	Some aggregates of 10-20 nm
Fibril length	Up to several µm

<sup>1</sup> Pääkkö et al. (2007) Biomacromolecules, 8, 1934-1941

<sup>2</sup> Also referred to as nanofibrillar cellulose in literature

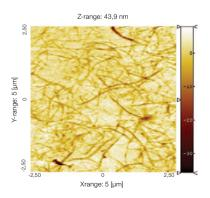


The affinity between Biotin and Streptavidin is the highest of any known biological ligand pair. Ka=2.3x1013 M-1.



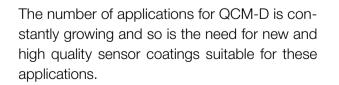
PEG coating Gold sensor

The QSX 340 consists of chelated Cu2+ ions coupled to a passivating PEG background coating. Areas of use include antibody optimization, protein-protein interactions and probing of conformational changes.



AFM image of Q-Sense Cellulose Sensor

# Can my surface of interest be custom-made?



To meet the demand, Q-Sense has in-house sensor development as well as collabortions

with universities and companies to explore new applications.

Your inquieries to explore new possibilites for sensor coatings are of great interest to us. Please contact us at info@biolinscientific.com or contact your local office to learn more.

### Sense

Q-Sense is a pioneer in Quartz Crystal Microbalance with Dissipation, QCM-D, technology. Founded in 1996 by world recognized researchers at Chalmers University of Technology in Sweden, Q-Sense is now part of Biolin Scientific. We continue developing QCM-D to explore new possibilities and improve the technique. Q-Sense works closely with leading scientists at universities throughout the world to ensure that QCM-D is at the forefront of development.

#### www.q-sense.com

Please note that specifications in this brochure may be subject to change without notice.